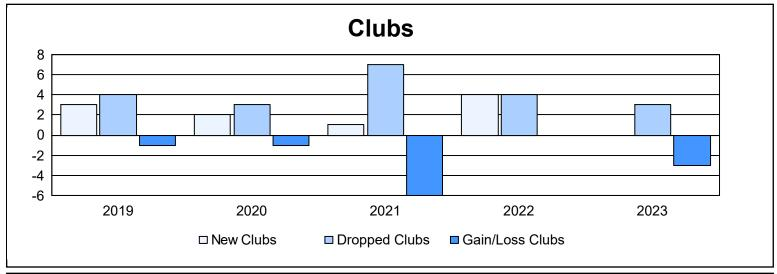
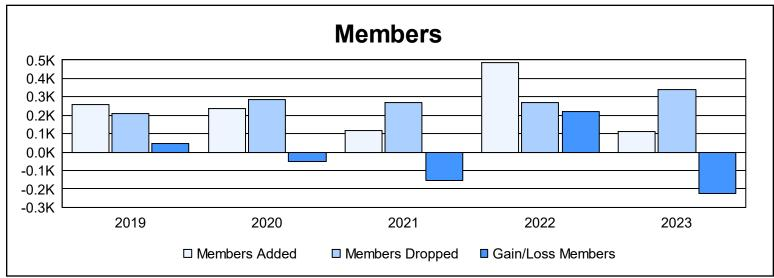
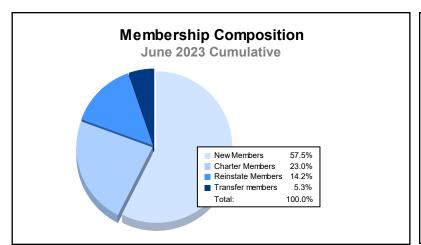
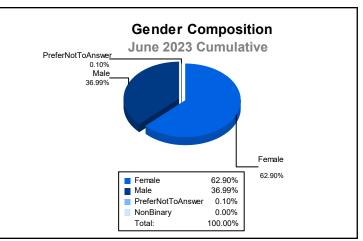
District 118 U As of June 2023 Cumulative

Year	New Clubs	Dropped Clubs	Gain/ Loss Clubs	New Members	Charter Members	Reinstate Members	Transfer Members	Total Member Added	Total Members Dropped	Gain/ Loss Members
2018-2019	3	4	-1	167	71	5	15	258	211	47
2019-2020	2	3	-1	157	61	12	5	235	287	-52
2020-2021	1	7	-6	67	37	6	6	116	268	-152
2021-2022	4	4	0	329	106	5	46	486	268	218
2022-2023	0	3	-3	65	26	16	6	113	339	-226
Average	2	4	-2	157	60	9	16	242	275	-33









MBR0065 Page 2 of 2 2/9/2024 1:26:03PM